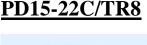



Technical Data Sheet Silicin PIN Photodiode

Features

- Fast response time
- High photo sensitivity
- Small junction capacitance
- Pb free
- The product itself will remain within RoHS compliant version.





Descriptions

• PD15-22C/TR8 is a high speed and high sensitive PIN photodiode in miniature flat top view lens SMD package and it is molded in a water clear plastic. The device is Spectrally matched to visible and infrared emitting diode.

Applications

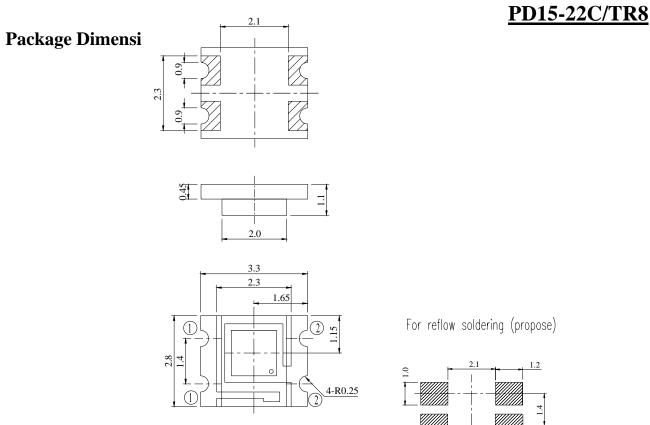
- High speed photo detector
- Copier
- Game machine

Device Selection Guide

LED Part No.	Chip Material	Lens Color
PD	Silicon	Water clear

Everlight Electronics Co., Ltd. Device No: DTD-152-002 http:\\www.everlight.com Prepared date : 07-20-2005 Rev 3 Page: 1 of 9 Prepared by : Jaine Tsai





(1) Anode (2) Cathode

<u> </u>	2.1	1.2
1.0	- I	
		4

Notes: 1.All dimensions are in millimeters 2.Tolerances unless dimensions ±0.1mm

Parameter	Symbol	Rating	Units
Reverse Voltage	V _R	32	V
Operating Temperature	T _{opr}	-25 ~ +85	°C
Storage Temperature	T _{stg}	-40 ~ +85	°C
Soldering Temperature*1	T _{sol}	260	°C
Power Dissipation at(or below)	Pc	150	mW
25℃ Free Air Temperature			

Notes: *1:Soldering time \leq 5 seconds.

Everlight Electronics Co., Ltd. Device No: DTD-152-002

http://www.everlight.com Prepared date : 07-20-2005 Rev 3 Page: 2 of 9 Prepared by : Jaine Tsai



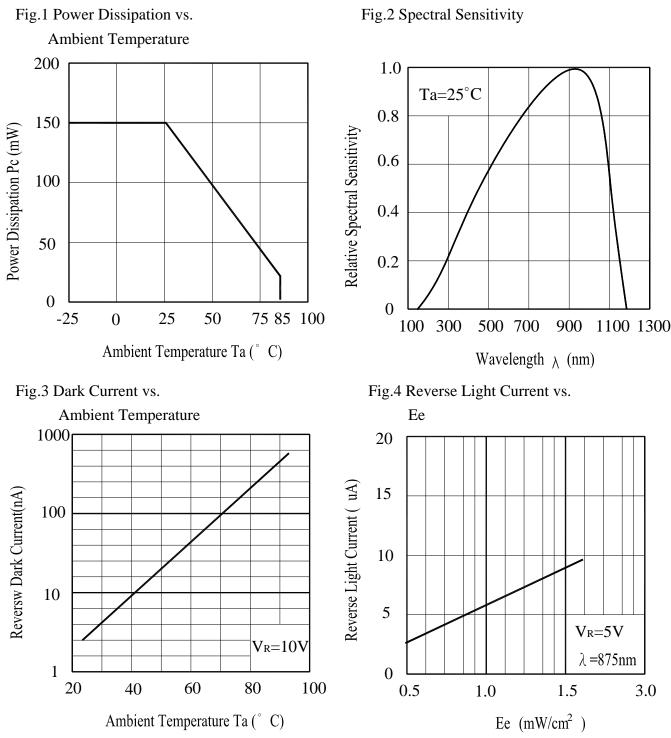
Electro-Optical Characteristics (Ta=25°C)

Parameter Symbol		Condition	Min	Тур	Max	Unit
Rang Of Spectral Bandwidth	λ 0.5		400		1100	nm
Wavelength Of Peak Sensitivity	λр			940		nm
Open-Circuit Voltage	V _{OC}	$\frac{\text{Ee}=5\text{mW}/\text{cm}^2}{\lambda_{\text{P}}=940\text{nm}}$		0.41		V
Short-Circuit Current	I _{SC}	$\frac{\text{Ee}=1\text{mW}/\text{cm}^2}{\lambda_{\text{P}}=875\text{nm}}$		6.5		μA
Reverse Light Current	IL	$Ee=1mW / cm^{2}$ $\lambda_{P}=875nm$ $V_{R}=5V$	4.2	6.5		μA
Dark Reverse Current	I _D	$\begin{array}{c} \text{Ee=0mW / cm}^2 \\ \text{V}_{\text{R}} = 10\text{V} \end{array}$			10	nA
Reverse Breakdown Voltage	B _{VR}	$\begin{array}{c} \text{Ee=0mW / cm}^2\\ \text{I}_{\text{R}}\text{=}100\mu\text{A} \end{array}$	32	170		V
Total Capacitance	Ct	$\begin{array}{c} \text{Ee=0mW / cm}^2 \\ \text{f=1MHz} \\ \text{V}_{\text{R}} = 5\text{V} \end{array}$		6		pF
Rise Time	t _r	V _R =5V		10		
Fall Time	t _f	$R_L=1000\Omega$		10		nS

http:\\www.everlight.com Prepared date : 07-20-2005



Typical Electro-Optical Characteristics Curves



Everlight Electronics Co., Ltd. Device No : DTD-152-002 http://www.everlight.com Prepared date : 07-20-2005 Rev 3 Page: 4 of 9 Prepared by : Jaine Tsai



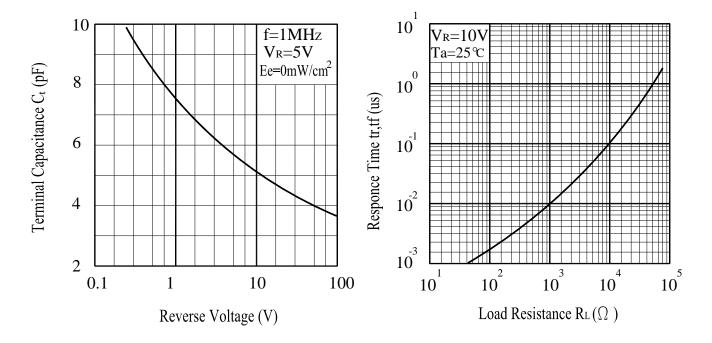
Typical Electro-Optical Characteristics Curves

Fig.5 Terminal Capacitance vs.

Reverse Voltage

Fig.6 Response Time vs.





Everlight Electronics Co., Ltd. Device No: DTD-152-002

http://www.everlight.com Prepared date : 07-20-2005 Rev 3 Page: 5 of 9 Prepared by : Jaine Tsai

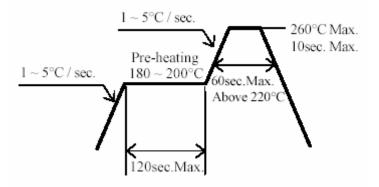


Precautions For Use

1. Over-current-proof

Customer must apply resistors for protection, otherwise slight voltage shift will cause big current change (Burn out will happen).

- 2. Storage
 - 2.1 Do not open moisture proof bag before the products are ready to use.
 - 2.2 Before opening the package, the LEDs should be kept at 30° C or less and 90%RH or less.
 - 2.3 The LEDs should be used within a year.
 - 2.4 After opening the package, the LEDs should be kept at 30° C or less and 70%RH or less.
 - 2.5 The LEDs should be used within 168 hours (7 days) after opening the package.
 - 2.6 If the moisture absorbent material (silica gel) has faded away or the LEDs have exceeded the storage time, baking treatment should be performed using the following conditions.Baking treatment : 60±5°C for 24 hours.
- 3. Soldering Condition
- 3.1 Pb-free solder temperature profile



- 3.2 Reflow soldering should not be done more than two times.
- 3.3 When soldering, do not put stress on the LEDs during heating.
- 3.4 After soldering, do not warp the circuit board.

Everlight Electronics Co., Ltd. Device No : DTD-152-002 http://www.everlight.com Prepared date : 07-20-2005 Rev 3 Page: 6 of 9 Prepared by : Jaine Tsai

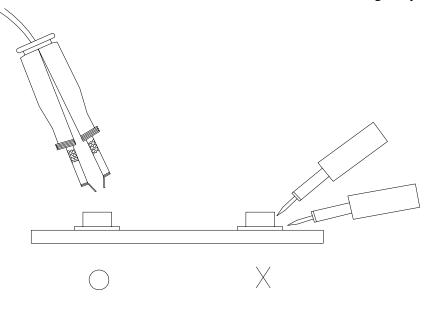


4.Soldering Iron

Each terminal is to go to the tip of soldering iron temperature less than 280° C for 3 seconds within once in less than the soldering iron capacity 25W. Leave two seconds and more intervals, and do soldering of each terminal. Be careful because the damage of the product is often started at the time of the hand solder.

5.Repairing

Repair should not be done after the LEDs have been soldered. When repairing is unavoidable, a double-head soldering iron should be used (as below figure). It should be confirmed beforehand whether the characteristics of the LEDs will or will not be damaged by repairing.



Everlight Electronics Co., Ltd. Device No : DTD-152-002 http://www.everlight.com Prepared date : 07-20-2005 Rev 3 Page: 7 of 9 Prepared by : Jaine Tsai



Reliability Test Item And Condition

The reliability of products shall be satisfied with items listed below.

Confidence level : 90%

LTPD: 10%

NO.	Item	Test Conditions	Test Hours/	Sample	Failure	Ac/Re
			Cycles	Sizes	Judgement	
					Criteria	
1	REFLOW Soldering	TEMP. ∶ 260°C±5°C	6Mins	22pcs		0/1
		10secs			$I_L \leq L \times 0.8$	
2	Temperature Cycle	$H:+100^{\circ}C$ 15mins	50Cycles	22pcs		0/1
		5mins			L: Lower	
		$L:-40^{\circ}C$ 15mins			Specification	
3	Thermal Shock	H :+100°C \blacktriangle 5mins	50Cycles	22pcs	Limit	0/1
		✓ 10secs				
		$L:-10^{\circ}C$ 5mins				
4	High Temperature	TEMP. ∶ +100°C	1000hrs	22pcs		0/1
	Storage					
5	Low Temperature	TEMP. ∶ -40°C	1000hrs	22pcs		0/1
	Storage					
6	DC Operating Life	V _R =5V	1000hrs	22pcs		0/1
7	High Temperature/	85°C / 85% R.H	1000hrs	22pcs		0/1
	High Humidity					



Packing Quantity Specification

1.1000PCS/1Bag , 20Bags/1Box

2.10Boxes/1Carton

Label Form Specification



CPN: Customer's Production Number P/N : Production Number QTY: Packing Quantity CAT: Ranks HUE: Peak Wavelength REF: Reference LOT No: Lot Number MADE IN TAIWAN: Production Place

Notes

- 1. Above specification may be changed without notice. EVERLIGHT will reserve authority on material change for above specification.
- 2. When using this product, please observe the absolute maximum ratings and the instructions for using outlined in these specification sheets. EVERLIGHT assumes no responsibility for any damage resulting from use of the product which does not comply with the absolute maximum ratings and the instructions included in these specification sheets.
- 3. These specification sheets include materials protected under copyright of EVERLIGHT corporation. Please don't reproduce or cause anyone to reproduce them without EVERLIGHT's consent.

EVERLIGHT ELECTRONICS CO., LTD. Office: No 25, Lane 76, Sec 3, Chung Yang Rd, Tucheng, Taipei 236, Taiwan, R.O.C *Tel:* 886-2-2267-2000, 2267-9936 *Fax:* 886-2267-6244, 2267-6189, 2267-6306 *http:*\\www.everlight.com

Everlight Electronics Co., Ltd. Device No : DTD-152-002 http://www.everlight.com Prepared date : 07-20-2005 Rev 3 Page: 9 of 9 Prepared by : Jaine Tsai