

# **DATASHEET**

# 3mm Phototransistor PT204-6B-27

## **Features**

- Fast response time
- High photo sensitivity
- Pb Free
- The product itself will remain within RoHS compliant version.
- Copliance with EU REACH
- Compliance Halogen Free. (Br < 900 ppm , Cl < 900ppm , Br+Cl < 1500ppm)

## **Descriptions**

• PT204-6B-27 is a high speed and high sensitive NPN silicon phototransistor molded in a standard 3 mm package. Due to its black epoxy the device is sensitive to infrared radiation.

# **Applications**

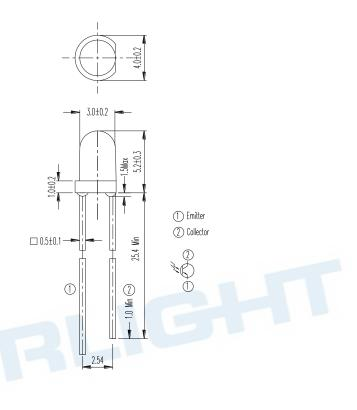
- Infrared applied system
- Camera
- Printer
- Cockroach catcher

## **Device Selection Guide**

LED Part No.	Chip	Lens Color	
LED Fart No.	Material	Lens Color	
PT	Silicon	Black	



# **Package Dimensions**



**Notes:** 1.All dimensions are in millimeters

2.Tolerances unless dimensions ±0.25mm

# **Absolute Maximum Ratings (Ta=25°C)**

Parameter	Symbol	Rating	Units
Collector-Emitter Voltage	$V_{CEO}$	30	V
Emitter-Collector-Voltage	$V_{ECO}$	5	V
Collector Current	$I_{C}$	20	mA
Operating Temperature	Topr	-25 ~ +85°C	$^{\circ}\!\mathbb{C}$
Storage Temperature	Tstg	-40 ~ +100°C	$^{\circ}\!\mathbb{C}$
Lead Soldering Temperature	Tsol	260	$^{\circ}\!\mathbb{C}$
Power Dissipation at (or below) 25°C Free Air Temperature	Pc	75	mW



**Notes:** \*1:Soldering time  $\leq$  5 seconds.

# **Electro-Optical Characteristics (Ta=25°C)**

Parameter	Symbol	Condition	Min.	Typ.	Max.	Units
Collector – Emitter	$BV_{CEO}$	$I_C=100 \mu A$ $Ee=0 \text{mW/cm}^2$	30			V
Breakdown Voltage	020	Le-On W/Cm	30			
Emitter-Collector	$BV_{ECO}$	$I_{E}=100 \mu A$	5			V
Breakdown Voltage	D VECO	Ee=0mW/cm <sup>2</sup>	3			
Collector-Emitter	Vary	$I_C=2mA$ Ee=1mW/cm <sup>2</sup>			0.4	V
Saturation Voltage	V CE)(sat)	Ee=1mw/cm			0.4	•
Rise Time	t <sub>r</sub>	$V_{CE}=5V$		15		2
Fall Time	$t_{\mathrm{f}}$	$I_{C}=1$ mA RL= $1000\Omega$		15		$\mu$ S
Collector Dark Current	$I_{CEO}$	Ee=0mW/cm <sup>2</sup> V <sub>CE</sub> =20V			100	nA
On State Collector Current	$I_{C(on)}$	Ee=1mW/cm <sup>2</sup> V <sub>CE</sub> =5V	1.77	1	5.07	mA
Wavelength of	λр			940		nm
Peak Sensitivity	7C P	K L		710		11111
Rang of Spectral Bandwidth	λ 0.5			760-1100		nm

**Rankings** 

Parameter	Symbol	Min	Max	Unit	<b>Test Condition</b>
J	т	1.77	3.61	A	$V_{CE}=5V$
K	IC(ON)	2.67	5.07	mA	Ee=1mW/c m <sup>2</sup>

## Note:

<sup>\*</sup>Measurement Uncertainty of Forward Voltage: ±0.1V

<sup>\*</sup>Measurement Uncertainty of Luminous Intensity: ±10%

<sup>\*</sup>Measurement Uncertainty of Dominant Wavelength ±1.0nm



# **Typical Electro-Optical Characteristics Curves**

Fig.1Collector Power Dissipation vs.

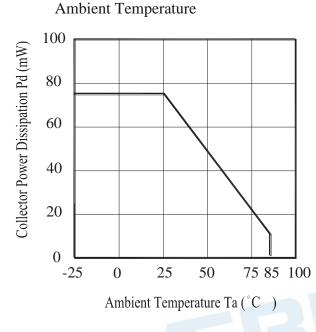


Fig.2 Spectral Sensitivity

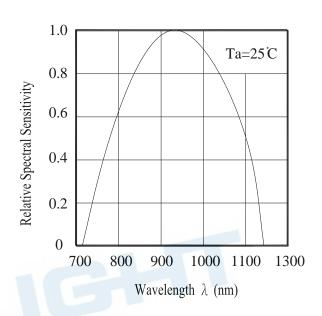


Fig.3 Relative Collector Current vs.

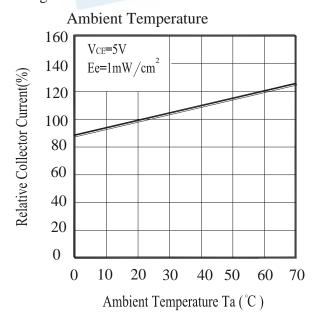
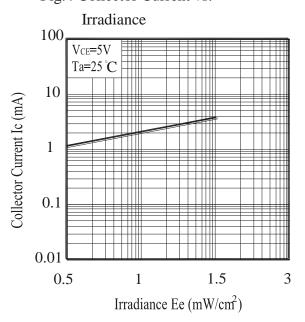


Fig.4 Collector Current vs.





# **Typical Electro-Optical Characteristics Curves**

Fig.5 Collector Dark Current vs.

Ambient Temperature

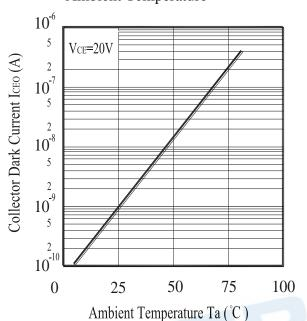
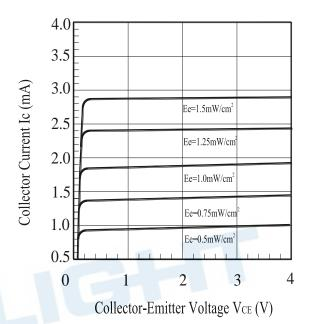


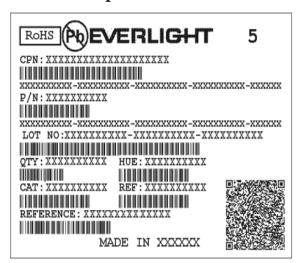
Fig.6 Collector Current vs.

Collector-Emitter Voltage





## **Label Form Specification**



CPN: Customer's Production Number

P/N: Production Number QTY: Packing Quantity

CAT: Ranks

HUE: Peak Wavelength

**REF:** Reference


LOT No: Lot Number

X: Month

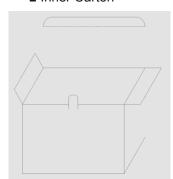
Reference: Identify Label Number

## **Packing Specification**

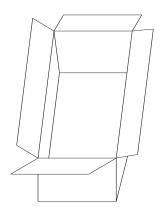








Outside Carton



- Packing Quantity
  - 1. MIN 200 To 1000 PCS/1 Bag, 5 Bags/1 Inner Carton
  - 2. 10 Inner Cartons/1 Outside Carton



#### **Notes**

#### Lead Forming

- During lead formation, the leads should be bent at a point at least 3mm from the base of the epoxy bulb.
- Lead forming should be done before soldering.
- Avoid stressing the LED package during leads forming. The stress to the base may damage the LED's characteristics or it may break the LEDs.
- Cut the LED lead frames at room temperature. Cutting the lead frames at high temperatures may cause failure of the LEDs.
- When mounting the LEDs onto a PCB, the PCB holes must be aligned exactly with the lead position of the LED. If the LEDs are mounted with stress at the leads, it causes deterioration of the epoxy resin and this will degrade the LEDs.

## 2. Storage

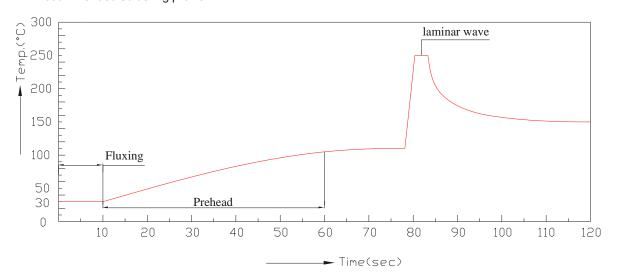
- The LEDs should be stored at 30°C or less and 70%RH or less after being shipped from Everlight and the storage life limits are 3 months. If the LEDs are stored for 3 months or more, they can be stored for a year in a sealed container with a nitrogen atmosphere and moisture absorbent material.
- Please avoid rapid transitions in ambient temperature, especially, in high humidity environments where condensation can occur.

#### 3. Soldering

- Careful attention should be paid during soldering. When soldering, leave more then 3mm from solder joint to epoxy bulb, and soldering beyond the base of the tie bar is recommended.
- Recommended soldering conditions:

Hand S	oldering	DIP Soldering		
Temp. at tip of iron	300°C Max. (30W Max.)	Preheat temp.	100°C Max. (60 sec Max.)	
Soldering time	3 sec Max.	Bath temp. & time	260 Max., 5 sec Max	
Distance	3mm Min.(From solder	Distance	3mm Min. (From solder	
	joint to epoxy bulb)		joint to epoxy bulb)	

Recommended soldering profile



Avoiding applying any stress to the lead frame while the LEDs are at high temperature particularly when



soldering.

- Dip and hand soldering should not be done more than one time
- After soldering the LEDs, the epoxy bulb should be protected from mechanical shock or vibration until the LEDs return to room temperature.
- A rapid-rate process is not recommended for cooling the LEDs down from the peak temperature. Although the recommended soldering conditions are specified in the above table, dip or hand soldering at the lowest

possible temperature is desirable for the LEDs.

Wave soldering parameter must be set and maintain according to recommended temperature and dwell time in the solder wave.

### 4. Cleaning

- When necessary, cleaning should occur only with isopropyl alcohol at room temperature for a duration of no more than one minute. Dry at room temperature before use.
- Do not clean the LEDs by the ultrasonic. When it is absolutely necessary, the influence of ultrasonic cleaning on the LEDs depends on factors such as ultrasonic power and the assembled condition. Ultrasonic cleaning shall be pre-qualified to ensure this will not cause damage to the LED

## 5. Heat Management

- Heat management of LEDs must be taken into consideration during the design stage of LED application.
  The current should be de-rated appropriately by referring to the de-rating curve found in each product specification.
- The temperature surrounding the LED in the application should be controlled. Please refer to the data sheet de-rating curve.

## 6. ESD (Electrostatic Discharge)

- Electrostatic discharge (ESD) or surge current (EOS) can damage LEDs.
- An ESD wrist strap, ESD shoe strap or antistatic gloves must be worn whenever handling LEDs.
- All devices, equipment and machinery must be properly grounded.
- Use ion blower to neutralize the static charge which might have built up on surface of the LEDs plastic lens as a result of friction between LEDs during storage and handing.

## **DISCLAIMER**

- 1. EVERLIGHT reserves the right(s) on the adjustment of product material mix for the specification.
- 2. The product meets EVERLIGHT published specification for a period of twelve (12) months from date of shipment.
- 3. The graphs shown in this datasheet are representing typical data only and do not show guaranteed values.
- 4. When using this product, please observe the absolute maximum ratings and the instructions for using outlined



PT204-6B-27

- in these specification sheets. EVERLIGHT assumes no responsibility for any damage resulting from the use of the product which does not comply with the absolute maximum ratings and the instructions included in these specification sheets.
- 5. These specification sheets include materials protected under copyright of EVERLIGHT. Reproduction in any form is prohibited without obtaining EVERLIGHT's prior consent.
- 6. This product is not intended to be used for military, aircraft, automotive, medical, life sustaining or life saving applications or any other application which can result in human injury or death. Please contact authorized Everlight sales agent for special application request.

